Biotube® Universal Pump Vaults

Applications

Orenco's patented* Biotube® Universal Pump Vaults filter effluent and pump from septic tanks or dosing tanks to drainfields, advanced treatment, or effluent collection systems. The filter prevents large solids from leaving the tank, dramatically improving wastewater quality and extending the life of downstream treatment systems.

Each Universal Pump Vault comes with a Biotube filter cartridge, a float stem bracket, and support pipes. It can accommodate either one (simplex) or two (duplex) High Head Effluent Pumps, their discharge assemblies, and a float switch assembly, all of which are ordered separately.



Standard Features & Benefits

- Installs quickly in new or existing tanks
- Easy access design allows filter cartridge removal without pulling the pump or vault; simplifies filter inspection and maintenance
- Patented Biotube filter has several times the filtering capacity of other pump vaults
- Removes approximately two-thirds of suspended solids, on average

- Accommodates simplex or duplex configuration, for use with one or two pumps
- Float stem bracket allows easy removal and adjustment of float assembly
- Sturdy, molded polyethylene and corrosion-proof construction ensure long life

Biotube Filtering Process

Effluent from the relatively clear zone of the septic tank, between the scum and sludge layers, enters the Biotube Universal Pump Vault through inlet holes in the housing. Effluent

then flows between the Biotubes, utilizing the Biotubes' entire surface for filtering. Particles larger than the Biotube's mesh are prevented from leaving the tank.

To Order

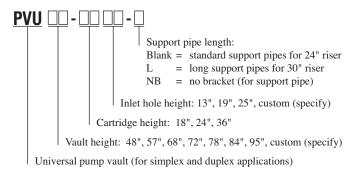
Call your nearest Orenco Systems[®], Inc. Distributor. For nearest Distributor, call Orenco at 800-348-9843, or visit www.orenco.com and click on "Where to Buy."

*Covered by patent numbers 5,492,635 and 4,439,323




Model Code for Ordering

Biotube® Universal Pump Vault



Orenco's Biotube Pump Vault is available in standard and customized configurations. Contact Orenco or your nearest distributor for sizing recommendations.

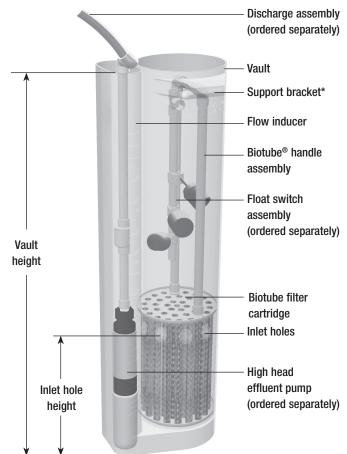


Easy access design allows filter cartridge removal without pulling the pump or vault; simplifies filter inspection and maintenance.

Biotube Cartridge Effective Filter and Flow Area

Cartridge Height	Filter Area	Flow Area
18 in. (457 mm)	14.5 ft ² (1.3 m ²)	4.4 ft ² (0.4 m ²)
24 in. (610 mm)	19.7 ft ² (1.8 m ²)	5.9 ft ² (0.5 m ²)
36 in. (914 mm)	30.0 ft ² (2.8 m ²)	9.0 ft ² (0.8 m ²)

Biotube Universal Pump Vault Components



* The distance between the top of the vault and the bottom of the support bracket is 3 inches (76 mm), so the vault extends that far above the opening on which the support pipes rest.

Tank Access and Riser Diameter

Biotube Application	Minimum Tank Access Diameter	Recommended Tank Access Diameter	Minimum Riser Diameter
PVU with Simplex Pump	19 in. (483 mm)	20 in. (508 mm)	24 in. (610 mm)
PVU with Duplex Pumps	19 in. (483 mm)	20 in. (508 mm)	30 in. (762 mm)
PVU with Recirculating Splitter Valve*	23 in. (584 mm)	23 in. (584 mm)	30 in. (762 mm)**

^{*} RSV2Q or RSV3Q for AdvanTex® Treatment Systems

^{**24-}in. riser can be used with no-bracket (NB) PVU.