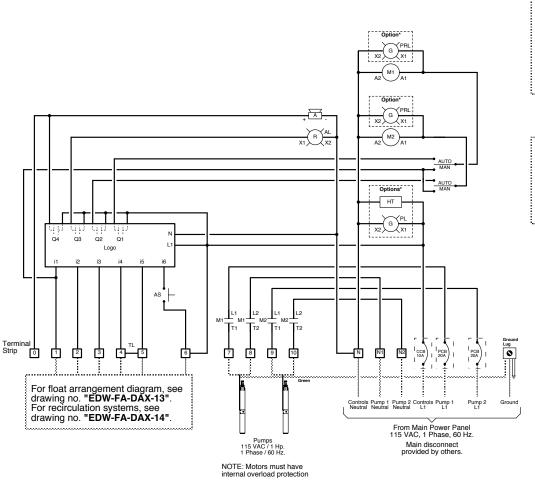
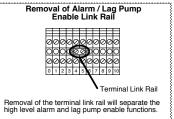
Panel Wiring Diagram Model MVP-DAX1 PTRO




814 AIRWAY AVENUE

(541) 459-2884







Kev = Factory Wire = Field Wire = Alternate Field Wire SUTHERLIN, OREGON 97479-9012 = Audio Alarm, 115 VAC = Alarm Light = Audio Silence Switch CCB = Controls Circuit Breaker TELEPHONE: Logo = Logic Module M = Motor Contactor PCB = Pump Circuit Breaker (541) 459-4449 TL = Terminal Link FACSIMILE: *Options

For MVP-DAX operation description, see drawing no. "EIN-CP-OP-4".

= Heater

= Power Light

PL = Power Light PRL = Pump Run Light

